Finesse worktops

by Kronodesign®

K218 GM Black Andromeda

Black Andromeda combines a strikingly dark sparkle effect with the durability and easymaintenance that's characteristic of our worktops. Its small aluminium flakes beautifully reflect the light. The Glitter Matt (GM) texture gives a sense of minimal sophistication to your design. PRESSO





The perfect ingredient for your dream kitchen.

The right worktops can provide the finishing touch, or even be the focus for your overall kitchen design. Take a look at our range of stunning on-trend designs in an array of different materials and textures, built on decades of product research and understanding. You can be confident of exceptional quality, utilising technically brilliant and durable construction.

With certified antibacterial properties that create a safe and healthy kitchen for years to come, all our products come with a 10 Year Guarantee for complete peace of mind.

That's the winning recipe; outstanding and inspirational designs combined with a solid hygienic structure.

It's time to add Finesse to your kitchen.

Due to variations in the photographic and printing processes, the colours shown may vary compared to the actual product. It is therefore recommended that actual product samples are viewed prior to purchase.

Visit www.finesseworktops.co.uk or scan this QR code to request a free sample.





Select your Kitchen Worktops



Round Edge

A versatile range of high-quality and durable worktops with a 3mm profiled round edge. The collection includes 34 stone, concrete, and marble designs, as well as authentic woodgrains that will suit every kitchen, from contemporary to classic.

Worktops:	38mm x 3000mm x 600mm	
	38mm x 4100mm x 600mm	
Breakfast Bar:	38mm x 4100mm x 665mm	
	38mm x 4100mm x 900mm	
Upstand:	20mm x 4100mm x 100mm	
Splashback:	10mm x 4100mm x 640mm	



Square Edge

A comprehensive selection of 31 sharp, clean-looking worktops with a square edge profile. From appealing woodgrains to stone, marble, and granite reproductions, these decors are sophisticated and practical and give you all the options you need to add an original touch to your kitchen.

Worktops:	38mm x 3000mm x 600mm	
	38mm x 4100mm x 600mm	
	22mm x 4100mm x 620mm	
Breakfast Bars:	38mm x 4100mm x 665mm	
	38mm x 4100mm x 900mm	
	22mm x 4100mm x 900mm	
Upstand:	20mm x 4100mm x 100mm	
Splashback:	10mm x 4100mm x 640mm	



Slim Line

A range of ultra-thin Slim Line worktops across 8 sophisticated designs, including the finest Italian Calacatta and bold marble monochromes, through to burnished slate and matt textured decors. The Slim Line collection offers you a fresh perspective and next-level durability for luxurious kitchen interiors.

Worktop:	12mm x 4100mm x 650mm	
Breakfast Bar:	12mm x 4100mm x 950mm	
Upstand:	12mm x 4100mm x 100mm	

K369 PH Cloud Nebula

K551 SU Calacatta Olympus

K553 SU Galaxus

K544 RW Hazel Silverjack Oak



K351 RT Rusty Flow

Rusty Flow is the perfect version of a weathered metal plate. The mix of concrete with oxidized metal undertones provides a realistic character that is strengthened by its Rust (RT) texture.

Finesse worktops

by **Krono**design®

Repeat Free Design

Finesse Worktops are manufactured using advanced digital printing technology meaning that we can produce worktop decors without any repeat in the pattern across the full 4.1 metre length. With marble remaining ever popular in modern kitchen design, this feature brings an added dimension of authenticity to decors which is not available with other worktop ranges. Replicate these beautifully luxurious natural materials with ease, elevating your space, adding character and impact to any kitchen. For decors that feature Repeat Free Design look out for this icon.





Above is a traditional worktop pattern that does not feature Repeat Free Design



K552 SU White Iceberg Marble



4

K551 SU Calacatta Olympus

Stunning Italian marble, with an intense white background and warm gold and grey veining. It can bring a touch of class to any space and work in great harmony with other materials like wood, stone, and metal.





K002 FP Grey Craft Oak

Grey Craft Oak is a strong and expressive wood decor. It features a mix of beige and grey nuances and an authentic texture with visible cracks and knots. It is full of character and natural imperfections and can be the perfect choice for a worktop.

Finesse worktops

by Kronodesign®

Round Edge Laminate Worktops

Our Round Edge Worktops use raw P2 Particleboard covered with decorative High Pressure Laminate (HPL), and a special High Density Fiberboard (HDF) strip to strengthen the front edge and increase impact resistance.

Additionally, an EVA Dripseal is placed underneath the profiled edge along the entire worktop length, forming a drip barrier to keep out water. This provides extra protection in areas such as above a dishwasher where standard worktops are vulnerable to steam.

The slightly rounded 3.3 mm radius creates a U-shape profile, which is available on one long side for worktops and both long sides for breakfast bars.







STRENGTHENED FRONT EDGE

STAIN





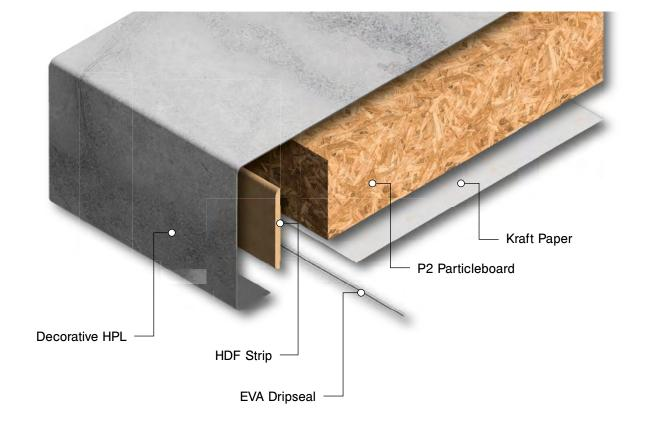
HYGIENIC



HEAT RESISTANT



ANTIBACTERIAL



Worktops 38mm | Rounded 1 Long Edge

3000mm		600mm	
	4100mm		600mm

Breakfast Bars 38mm | Rounded 2 Long Edges

	4100mm	665mm
		900mm
		006
	4100mm	
Upstands 20mm		
	4100mm 100mm (H)	
Splashbacks 10mm		
		5
		640mm


4100mm

 $\label{eq:plase_state} \textbf{Please Note: Splashbacks are supplied double sided with an alternative design on the reverse.}$



Round Edge Laminate Worktops







K023 SU Venato












15



Round Edge Laminate Worktops



K212 PA Beige Royal Marble







4298 UE Light Atelier



K368 PH Grey Atlantic Marble






Round Edge Laminate Worktops



K201 RS Dark Grey Concrete






K203 PE Anthracite Granite









K218 GG Black Andromeda



19



Round Edge Laminate Worktops







K214 RS Light Tivoli





K091 FP Light Porterhouse Oak







Round Edge Laminate Worktops



K030 SU Java Block Wood



K213 RS Dark Tivoli





K213 RS Dark Tivoli

The brown stone design of Dark Tivoli is perfect for pairing with neutral colours. It helps to create a balanced interior, especially when combined with earthy colours and elegant woodgrains.

K553 SU Galaxus

Galaxus displays a strong character with its intense anthracite-coloured background and crystalline veining structure. This marble decor adds elegance and sophistication to any setting, and can be easily combined with woodgrains or earthier, nuanced colours.



Finesse worktops

by **Krono**design[®]

Square Edge Laminate Worktops

These contemporary style worktops feature a straight Square Edge created from 1.5 mm ABS edging in the same decor, providing a sturdy, solid product with a neat finish. The sleek profile and clean lines make these worktops the perfect choice for any modern or minimalist kitchen design.

ABS is a high-grade thermoplastic that can withstand water, is highly heat resistant, and is not damaged by domestic cleaning products making it perfect for family kitchens.

Our Square Edge Laminate Worktops are available in two thickness options;

38mm thick worktops are made using P2 Particleboard traditionally used in furniture production.

22mm thick worktops are made using P3 particleboard which gives enhanced resistance to moisture.



STAIN

RESISTANT



EASY TO CLEAN



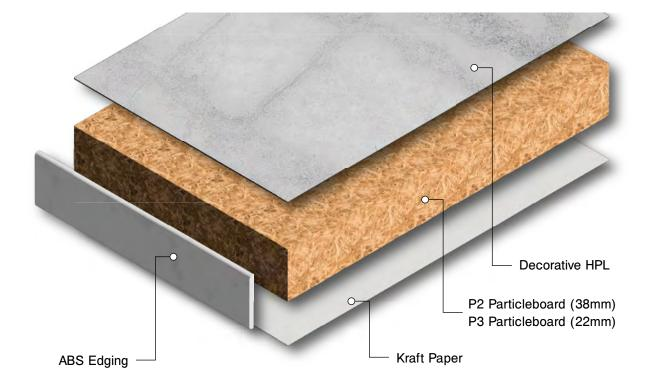
HYGIENIC



HEAT RESISTANT



ANTIBACTERIAL





Worktops 38mm | ABS Square 1 Long Edge

0000	600mm
3000mm	
4100mm	
Worktops 22mm ABS Square 1 Long Edge	

4100mm

Breakfast Bars 38mm | ABS Square 2 Long Edges

	665mm
4100mm	


Breakfast Bars 38mm & 22mm | ABS Square 2 Long Edges

		mm006
	4100mm	
Upstands 20mm		
	4100mm	100mm (H)
Splashbacks 10mm		
	4100mm	640mm

Please Note: Splashbacks are supplied double sided with an alternative design on the reverse.



Square Edge Laminate Worktops







only available in 22mm



K349 RT Silk Flow



K367 PH Cream Navona only available in 22mm





K095 SU Light Terrazzo Marbl only available in 22mm





Square Edge Laminate Worktops



only available in 22mm











K093 SL Grey Emperador Marble



only available in 22mm







Square Edge Laminate Worktops



K540 PN Grey Albus


















K218 GM Black Andromeda



www.finesseworktops.co.uk



Square Edge Laminate Worktops







K535 RW Gold Baroque Oak













K538 PN Dovetail Arosa

An elegant natural stone with a uniform concretelike effect in light grey. Up close, the fine details and nuances of colour-play come to the fore. The nondirectional texture with a matt effect makes it a perfect choice for a classic or contemporary kitchen.



Finesse worktops

by **Krono**design[®]

Slim Line Compact Worktops

Slim Line is a collection of 12mm compact worktops with a colourcoordinated core, ideal for luxury kitchen designs. It comprises specially selected designs that bring sophisticated style to any kitchen.

All Slim Line products have improved resistance to abrasion and moisture, meaning they not only look great but they perform well too. With no need for additional edging or surface finishing, they are perfect for bespoke design projects.

Designed with a complementary core in white, grey, or black, this stunning collection provides a versatile solution with a modern appeal to stand up to everyday use. These compact worktops are functional, stain and heat-resistant, hygienic and easy to clean, with antibacterial properties, and highly water resistant too!





STAIN

RESISTANT



WATER

RESISTANT



HYGIENIC



HEAT RESISTANT



ANTIBACTERIAL



IMPACT RESISTANT



Worktops 12mm



4100mm

Upstands 12mm

4100mm	100mm (H)



Only available in Slim Line:

K595 SU Pietra Belvedere

The delicate white veins of this decor contrast against a dark grey background, giving Pietra Belvedere a truly stunning authentic look. It can be successfully combined with colours, natural light woods and even concretes to create outstanding interior solutions.









K367 PH Cream Navona



K368 PH Grey Atlantic Marble

Due to variations in the photographic and printing processes, the colours shown may vary compared to the actual product. It is therefore recommended that actual product samples are viewed prior to purchase. Visit www.finesseworktops.co.uk to request samples.



K538 PN Dovetail Arosa







Due to variations in the photographic and printing processes, the colours shown may vary compared to the actual product. It is therefore recommended that actual product samples are viewed prior to purchase. Visit www.finesseworktops.co.uk to request samples.




K209 RS Crema Limestone

Crema Limestone is a stunning reproduction of a sedimentary rock. The colour-play is deepened by hints of beige and white, whilst the rough stone texture creates a natural feeling.



by Kronodesign®

Textures




Glitter Matt (GM)

This elegant matt texture combines a soft, silky touch with the eyecatching and subtle sparkle of aluminium flecks.



Super Matt (SU) Combining a matt effect texture with smooth, high-grade optics for a resplendent appearance.




Rust (RT)

A stucco texture that echoes the distressed appearance of concrete and metal. It has a worn character that's fully on-trend with the urban look.



Palazzo Touch (PH)

Inspired by vintage marble and soapstone textures, this dual gloss surface replicates natural cracks and indentations with a burnished, waxy touch.



Slate (SL)


A deep slate texture that reflects the distinctive look and feel of weathered stone.



Glitter Gloss (GG) This high gloss surface is enhanced with a fine amount of shiny real aluminium particles and sparkling glitter.




Patina (PA) A subtle, semi-smooth glazed surface.

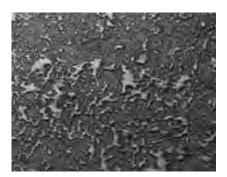


Used Effect (UE) A burnished surface finish, that gives an extra degree of patina to

stone and metal decors.



Fine Pore (FP) An understated delicate wood pore effect that refines the decor.



Rough Stone (RS) Soft riven texture, perfectly accompanying our natural stone decors.



Rift Wood (RW) Linear texture with matt and gloss areas giving the most diverse wood designs a very authentic feel and high-value appearance.



Bureau Structure (BS) A pleasant mottled surface, that brings timeless style and durability to all environments.




Super Quality Gloss (SQ)

A superior gloss surface specially developed for worktops to offer improved scratch resistance and durability.



Pearl (PE) A subtle, burnished surface detail.



Pluton (PN)

A versatile, non-directional texture with a matt effect which enhances the look and feel of stone and marble decors.



or visit www.finesseworktops.co.uk

Finesse worktops by Kronodesign*

Round Edge Laminate Worktops

Size (mm)	1 Long 3000 × 600 38	ormed g Edge 4100 x 600 38		ormed Edges 4100 x 900	Upstands 4100 x	4100
Code Texture Decor Thickness (mm)	x 600 38 ■	x 600		х		4100
Code Texture Decor Thickness (mm)	600 38	600		х		
	38		665	900		
	•	38			100	640
			38	38	20	10
K203 PE Anthracite Granite						
K212 PA Beige Royal Marble					•	•
K218 GG Black Andromeda					•	•
K205 RS Black Concrete						
K210 PE Black Flint						•
K016 SU Carbon Marine Wood						
K204 PE Classic Granite						
K369 PH Cloud Nebula						-
K367 PH Cream Navona	•				•	-
K209 RS Crema Limestone						•
4299 UE Dark Atelier						•
K201 RS Dark Grey Concrete						•
K092 FP Dark Porterhouse Oak					-	•
K213 RS Dark Tivoli					•	•
K003 FP Gold Craft Oak						-
K368 PH Grey Atlantic Marble						•
K002 FP Grey Craft Oak					-	•
K207 RS Grey Galaxy						•
K030 SU Java Block Wood	•		-			•
4298 UE Light Atelier			•			•
K214 RS Light Tivoli					•	-
K091 FP Light Porterhouse Oak			•			•
K095 SU Light Terrazzo Marble						•
K029 SU Linen Block Wood						•
K206 PE Porterhouse Walnut						•
K028 SU Portland						•
K013 SU Sand Artisan Beech					-	•
7045 RS Satin			•			•
8685 RS Snow White						•
5527 FP Stone Oak					•	•
K023 SQ Venato	•					•
K023 SU Venato	•	•	•		•	•
K217 GG White Andromeda						
K215 BS White Dunes		•	•		•	•

K092 FP Dark Porterhouse Oak Dark Porterhouse Oak combines the elegant and rustic. The Fine Pore (FP) texture adds a tactile experience and helps to create a dynamic interior style.

Finesse worktops by Kronodesign*

Square Edge Laminate Worktops

			Worktops		Breakfast Bars							
				Square E Long Edg			S Square E Long Edge	uare Edge ABS Edging ng Edges			Upstands	Splashbacks
			3000	4100	4100	4100	4100	4100	1300	1300	4100	4100
		Size (mm)	X	x	x 620	x 665	x	x 900	x 28	x 43	X 100	x 640
			600	600	020	600	900	900	20	43	100	640
Code	Texture	Decor Thickness (mm)	38	38	22	38	38	22	1.5	1.5	20	10
K536	RW	Amber Baroque Oak										-
K218	GM	Black Andromeda			-	-					•	-
K551	SU	Calacatta Olympus			-							-
K353	RT	Charcoal Flow				-						-
K350	RT	Concrete Flow				-					•	-
K365	FP	Coast Evoke Oak				=				•		•
K367	PH	Cream Navona			-			-			-	-
K550	SL	Dove Venera									-	•
K538	PN	Dovetail Arosa				-						•
K107	FP	Elegance Endgrain Oak										•
K539	PN	Fossil Arosa				-						•
K553	SU	Galaxus			-	-						•
K535	RW	Gold Baroque Oak				-					-	•
K540	PN	Grey Albus			-	-		-				•
K368	PH	Grey Atlantic Marble										•
K093	SL	Grey Emperador Marble										•
K544	RW	Hazel Silverjack Oak										•
K352	RT	Iron Flow				-						•
K200	RS	Light Grey Concrete										•
K095	SU	Light Terrazzo Marble										•
K523	PE	Platinium Disk										•
K028	SU	Portland										•
K105	FP	Raw Endgrain Oak										•
K537	RW	Ristretto Baroque Oak										•
K351	RT	Rusty Flow										•
K549	SL	Sand Venera										•
K349	RT	Silk Flow										•
K023	SU	Venato										•
K545	RW	Vintage Silverjack Oak										•
K217	GM	White Andromeda				•						•
K552	SU	White Iceberg Marble	-	-	_	-	-	_	_	-	-	-
	00		-	-		-	_			_	_	

K217 GM White Andromeda

The soft, silky touch of White Andromeda with the eye-catching and subtle sparkle of its aluminium flecks makes it a great choice for your kitchen. The Giltter Gloss (GG) texture adds an extra touch of glamour to your space.

A

Geral Gel N



Slim Line Compact Worktops

				Worktop	Breakfast Bar	Upstand
			Size (mm	4100 x 650	4100 x 950	4100 x 100
Code	Texture	Core Colour	Decor Thickness (mm	12	12	12
K551	SU	White	Calacatta Olympus	•	•	-
K367	PH	Grey	Cream Navona	•	•	•
K538	PH	Grey	Dovetail Arosa	•	•	-
K539	PH	Black	Fossil Arosa		•	•
K553	SU	Black	Galaxus			•
K368	PH	Grey	Grey Atlantic Marble		•	•
K595	SU	Grey	Pietra Belvedere			•
K023	SU	White	Venato			•

K538 PN Dovetail Arosa

An elegant natural stone with a uniform concrete-like effect in light grey colour. Up close, the fine details and nuances of colour-play come to the fore. The non-directional texture with a matt effect makes it a perfect choice for a classic or contemporary kitchen.

51

 \square





K023 SQ Venato

Venato is a stunning and versatile reproduction of Italian marble. Its elegant crystalline look and grey veins provide a natural appearance, with a high gloss texture. It can bring a touch of class to any space and work in great harmony with other materials like wood, stone and metal.



Sustainability

Ensuring renewable and sustainable resources.

We understand that in selecting your stylish new kitchen worktop, you also want to be sure you are making a sustainable choice. That's why Kronodesign[®] constantly strive to achieve the lowest possible environmental impact for all our products. We want to **Make Wood Work** by getting the highest possible yields from our input materials, ensure quality that lasts, and offer a circular solution for recycled wood. All this gives our customers peace of mind that they are selecting a stylish and sustainable worktop to complete their kitchen.

We apply the cascade use of wood by first prioritising post-consumer recycled timber, then using sawmill residues and co-products to produce technically advanced, engineered products.

Only when timber is not suitable to be used as a raw material for our products is it used as a fuel for energy production on our site, offering a much more sustainable alternative to fossil fuels.

Sustainable forestry to lower environmental impact.

The wood-based products we make and supply are certified by the Forest Stewardship Council[®] (FSC[®] License code: FSC-C018728).

Made in the UK, using a minimum of 80% post-consumer recycled timber content, all worktops are FIRA Gold certified and inherently hygienic due to in-built antibacterial properties and are tested to ISO 22196:2011.

This gives the certified assurance that our products are made of recycled materials well-managed FSC[®] certified forests, and other controlled sources.







Care for your health

Finesse worktops are designed for your wellbeing. With proven and certified antibacterial properties, they provide more hygienic surfaces, helping create a safer and healthier environment.

Care for your worktop

Finesse worktops are easy to maintain, simply use a damp cloth and a mild detergent or non-abrasive cleaner to keep the surface clean and hygienic.

Stubborn stains should be removed immediately (the use of abrasive cleaners should be avoided).

Whilst your worktop is resistant to high temperatures, you should always put hot objects onto heat resistant mats or trivets. Our gloss finish will enhance and complement the effect of the decor, however it is advisory to take extra care with gloss finish worktops as they are more prone to marking. Try to avoid sliding objects across the surface of the laminate. To prevent damaging the surface, always use a chopping board for preparing food. Full details for care and maintenance can be found in the Care Guide included with every worktop or discuss with your retailer.

Please visit our website **finesseworktops.co.uk** or scan the above QR Code for more details.

Samples

We are happy to supply a sample of any of the Finesse decors free of charge, please visit: **finesseworktops.co.uk** or scan the above QR code.

Guarantee

Each Finesse worktop is covered for a period of ten years after installation.

The worktop(s) and published installation guidelines should be checked carefully before installation commences as we cannot accept claims for worktops with defects that should have been noticed before installation or for incorrectly installed worktops.

Full Guarantee details can be found by scanning the QR code above or visit: **finesseworktops.co.uk**.





by Kronodesign®

finesse@kronospan.co.uk www.finesseworktops.co.uk

V4 04/24

Whilst every care has been taken to ensure that the information included in this document was accurate at the time of printing, we reserve the right to change product specifications at any time without prior notice. The photographs reproduced in this publication are within the constraints of the printing process and are not to be used for matching purposes.

All photographs are used for approximate representation only and may not show the actual products on offer. E&OE.