

#### Let happiness inside.


This is it. The moment you've been waiting for: you get to pick out your new floor. Exciting! Let this brochure be your guide to **finding** the right floor to match your dream interior.


At BerryAlloc, our laminate floors are not only made in Belgium; they're made for all kinds of people and all kinds of lifestyles. Find unlimited freedom in an extensive range of natural wood looks, colours, and possibilities: light, dark, extra-large planks, regular... A stunning herringbone pattern or an ever-practical 100% water-resistant floor? It's all up to you!

Turn your home into a carefree zone with a **premium-quality laminate floor** that's highly scratch resistant, easy to clean, and guaranteed to last a lifetime. Open the door to cosiness and comfort and let these laminate floors support you with every step of the way. After all, our floors are made for moments of joy. Carefree moments of joy.



# laminate.





#### Moments of joy.

Find out why these floors will bring you such beautiful, quality, and carefree moments.

√ p.6

#### Be inspired.

Explore our wide range of colours and find inspiration for your interior design project through helpful tips and tricks.

√ p. 18

## Get the right information.

Figure out what you need in a floor that's made for your lifestyle: plank sizes, a 100% water-resistant finish, a floor for a commercial space... you name it.

Ŋ p. 32

#### Discover the collections.

Get to know the three available collections in the BerryAlloc laminate range: Ocean+, Connect, and Chateau.

Ŋ p. 42

## Install, finish, and maintain.

Everything you **need to know** once you've chosen your dream floor.

√ p. 58

#### Still got unanswered questions?

You'll find them right here in our 'Frequently Asked Questions' section.

√ p.68



# Beautiful moments.

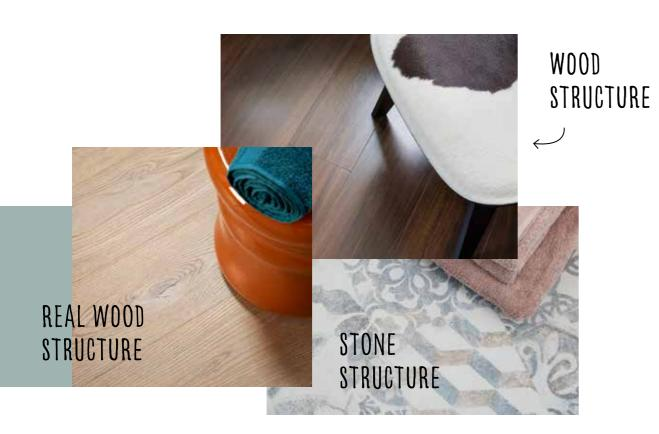
Enjoy many beautiful moments with a floor that'll bring you a step closer to nature.


#### **Genuine wood looks**

Lose yourself in the details of our wonderfully matt and lifelike wood decors – they're practically indistinguishable from real parquet. Each wood type and shade was selected and designed by our experts with the utmost care, choosing only the most authentic looks. Our team even took it a step further and constructed several designs from exclusive high-definition scans of actual pieces of wood. How cool is that?

# Natural knots and cracks

Our laminate experts have put a lot of research into matching the right structure with the distinct characteristics of each wood type. From **soft and subtle wood structures** for our pine designs to a unique, **real wood structure** for our exceptional oak designs; every single knot or crack is outlined for a highly realistic effect.





Mix & match:
Chateau Walnut Brown ● ●
Connect 8 V4 Walnut Brown ● ●

# Planks of all shapes and sizes

Choose a plank size that suits your wants and needs. Go for a wow-effect and create a **fabulous herringbone** pattern with our uniquely-sized small and narrow planks. Or open up a space using **extra-large planks** instead. And what about **standard-sized planks**? After all, classic never goes out of style. Plus, a select amount of the same colours are available in these different plank sizes, so that you can **mix and match floors** in different rooms for a unique, yet uniform look.

# Colours inspired by nature

Colour is one of the most essential elements for a beautiful interior. With our floors, you'll be able to explore a **broad palette of colours** for all tastes, ranging from light to dark with all shades of beige, brown, and grey in between – all made with nature in mind. Looking to **create harmony in your home?** You'll not only find that perfect shade here, but also discover which colours match it best along the way.

Want to know which colours work together? Learn more on p. 12.



# Carefree moments.

Real life doesn't always go according to plan. Luckily, **your laminate floor is one less thing to worry about**.




#### 100% water resistant

Had a clumsy moment? No worries.
The surface of our laminate planks are unable to absorb any liquid, making them fully splash resistant. Combined with our hydro+water-repellent coating that further protects the edges of the planks, a compact locking system, and specialised hydro+accessories used around the perimeter of the room, you've got yourself a 100% water-resistant floor that can withstand all kinds of spills. That's right! You can choose the level of water resistance, making your floor perfectly adaptable to any room.



#### **Scratch resistant**

Not sure how your new floor will fare with pets in the house? We can already tell you now: it'll do just fine! Our laminate floors are highly scratch resistant thanks to our premiumquality materials, so those paws and claws can do no harm.





#### Fade and stain-free

What about other long-term effects? We'll let you in on a secret: **our floors can withstand spills from everyday products** such as food and make-up, so you're all set in that area too. Plus, our floors are **fully UV resistant**, so they won't fade over time. So open up those curtains and let the sun shine through!





#### **Easy to install**

Planning to tackle the installation yourself? With the right tools and the instructions available (you'll find them in the packaging or on our website and YouTube channel), you're fully prepared for a **quick and easy installation**. Simply slot the planks into place with the help of our snap-in-place locking system, and you'll be ready in no time.

Chateau Walnut Brown



#### **Easy to maintain**

All those splashes and spills are easily wiped away to leave a sparklingly clean surface. For regular maintenance, use a soft brush, vacuum cleaner, or microfibre mop along with our biodegradable laminate cleaner.



# Ideal for underfloor heating and cooling

Keep your toes toasty on our laminate floors! They're perfectly **compatible with underfloor heating and cooling**, an energy-efficient system to keep your house at an ideal temperature. You'll find a dedicated manual with more information on our website.

# **Quality moments.**

Spend quality time on a floor that's produced with only the **highest standards** in mind.



#### Made to last a lifetime

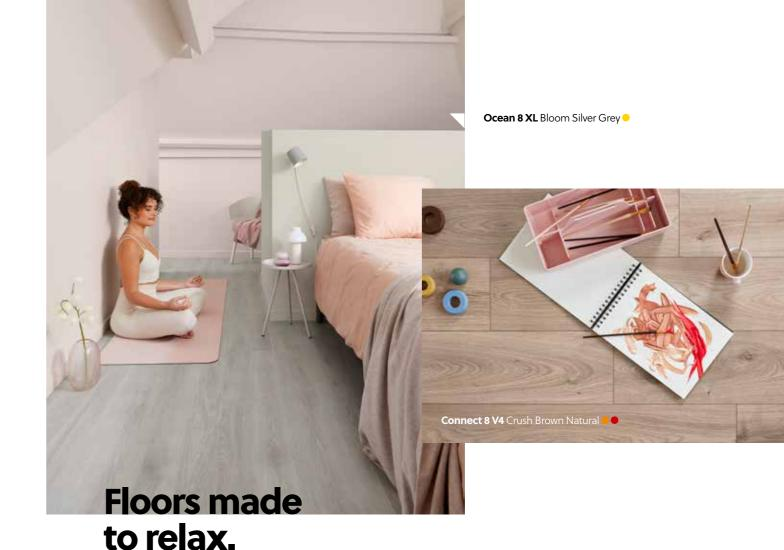
A home makeover requires a considerable investment, so make sure you get your money's worth by using **quality flooring**. And that's something you can find at BerryAlloc: our laminate is made from the best materials and rigorously tested for strength, water and splash resistance, impact damage, fading and discolouration, as well as stability and wear. So let our floors become the solid foundation to live your life to the fullest, as we wholeheartedly **guarantee** they're made to last a **lifetime** in your home.



#### **Premium quality floors**

You're looking for a floor that'll suit your lifestyle. Whether it's private and peaceful, or bold and boisterous, our laminate floors are more than ready to take on the challenge. The use of **superior materials** and a **solid locking system** creates a floor that's **made to last**, with high levels of abrasion and scratch resistance. These premium quality floors are more than prepared to help withstand life's trials and tribulations.





#### **Made in Belgium**

Our laminate floors hold the 'made in Belgium' label – something we're very proud of. The **entire creation process** from concept and design to manufacturing, testing, and packaging takes place in our plant in Menen, Belgium, under the careful eye of our dedicated flooring experts.

made in Belgium



#### **Responsible floors**

Our floors are not only made with your comfort in mind, but also with great respect to the environment. At BerryAlloc, we strive to use as little waste as possible. Our laminate floors are manufactured in Belgium to reduce the carbon footprint. Our laminate is **PEFC-certified** (Programme for the Endorsement of Forest Certification), supporting the promotion of Sustainable Forest Management. And with an extremely **low VOC** (Volatile Organic Compound) **emission**, our floors are safe and healthy to install in your home.

# Spice up your life with some colour.

Did you know that certain colours can influence your mood and productivity? A well-balanced colour scheme will not only elevate the look and feel of any interior, but can also contribute to your general well-being. And the shade you pick for your floor can make a huge difference.



# Choosing the right colours for your home

But how do you know which colours work best? BerryAlloc's **Harmony Lab** will guide you to a flooring choice that is complementary to what you choose to implement in your interior. This **tool** has **analysed different colours together with the undertones of our floors** in countless ways, providing a highly accurate method to determine the most **compatible combinations**. Here are some basic explanations and ground rules that you can easily implement to create a well-balanced interior.



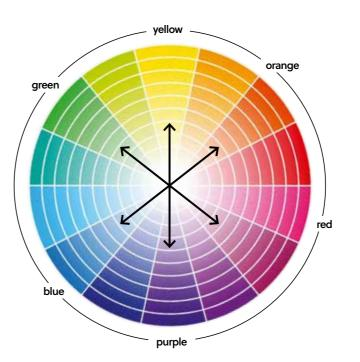
#### **Colour character**

Although the colour of your floor may seem fairly obvious at first sight, there's a whole layer of subtle undertones that'll determine which colours work best with that particular floor – something that is especially apparent in natural wood designs. This underlying shade is the colour character of your floor.

These are the resulting colour groups:

- yellow
- orange
- red
- purple
- blue
- green

Once you know the colour character of your floor, you're able to take the next step in your interior design journey. This **chromatic colour wheel** will guide you in your decisions.




✓ We've determined the colour character for every single decor in this brochure, which you'll find on p. 50-57.


Turn the page to see how it works!













# Contrasting colours

Using contrasting colours means using colours that are **directly opposite** to your floor's colour character on the chromatic colour wheel.


If your floor has a **yellow** character, offset it with **purple** elements in your interior, or vice versa. The same goes for **orange** and **blue**, or **red** and **green**.



## Harmonious colours

Using harmonious colours means using colours that are either **the same colour** as your floor's colour character; or its **neighbouring colour** on the colour wheel.

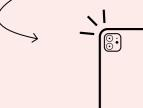
If your floor has a **yellow** character, this means using variations of **yellow**, **green**, **and orange** in your interior. If it has a **blue** character, this means using variations of **blue**, **green**, **and purple**, and so on.



Are you having difficulty imagining your new laminate floor in your own home? **Floorfit** has got you covered. This **digital tool** simulates your top picks in a room of your choice. Take a moment to try out your favourite choices and figure out what suits your style best!

# Turn imagination into reality.

Find out how it works:



#### Snap

Take a photo of your room and **upload** it to **Floorfit**. Or choose from a range of standard rooms in the tool.



#### Select


Choose the **colour** you want to visualise through the built-in filters. Don't forget to select a laying direction and pattern.



#### **Floorfit**

Have you found your dream floor? **Share** your final look with family and friends, or get in touch with your **local BerryAlloc dealer** for the next step.






# Choose your favourite Colour

Choosing your new floor doesn't always have to be practical. It has to be pretty too! **Colour is one of the most important decisions** when buying a floor. But how to get to that perfect shade?

Find inspiration in a broad range of natural colours and discover which shades and styles blend together best to create the interior you've always dreamt of.

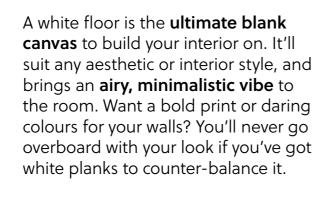


#### MIX & MATCH

Want the same floor colour throughout your home? We've got a select amount of decors available for different plank sizes and attributes, so you can mix and match styles and finishes from room to room!

Get inspired





# Whites.

Ocean 8 V4 Retro Chic Blue Grey








You'll find more details on our **white floors** on p. 50.








Furniture with a more understated style will stand out best in a grey interior.



A full overview of our **grey floors** is available on p. 51.






Another alternative to a more neutral floor is a light natural shade. This range of beige and sand hues combines the best of both worlds if you want a lighter floor to brighten up your space, yet still retain that wonderfully natural wood look. Create a peaceful and pure atmosphere with these beloved, timeless options.




Want to see more light natural options? Check them out on p. 52.



A floor with natural shades remains a true **classic**. The honey and copper-infused tones are ideal for highlighting the wood grain, giving you a **look that's closest to nature**. These floors will bring a cheerful, sunny energy to your room while still creating the illusion of more space.






Discover the full range of our **natural floors** on p. 54.




Connect 8 V4 Epic Brown

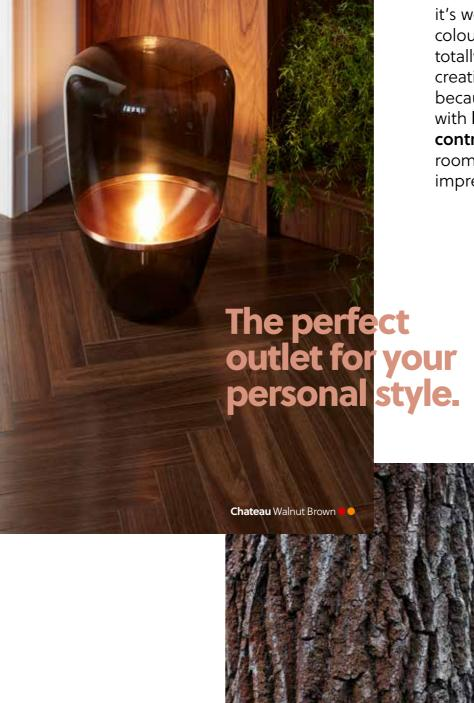
Light browns.

Connect 8 V4 Crush Brown Natural



Take a look at all our **light brown floors** on p. 56.






Forever stylish and sophisticated: it's worth considering a darker floor colour, because the final result is totally worth it. Fully release your creativity on these charming floors, because they work best combined with bold, vibrant shades and contrasting furniture. Make your room pop and leave everyone impressed!



Explore the full range of **dark floors** on p. 57.

# Choose the floor that's right for you.







Picked your perfect shade? That's great! The next step is determine which plank size you prefer and which extra features your floor requires, depending on the installation area. Find out what features work best for your installation.

# Find the floor for your lifestyle.



#### I need a water-resistant floor.

Your best choice for a room where you're more likely to encounter liquids and spills, such as bathrooms or entry hallways.

√ Find out more about our water-resistant technology: p. 36



#### Looking for a herringbone floor?

Our classy and sassy **herringbone laminate** is sure to be an eye-catcher in every room.

√ Find out more about our available plank sizes: p. 38

## LOOKING FOR EXTRA-LARGE PLANKS?

Sometimes longer planks just look better in a certain space! Find out which planks you can **supersize** – and which ones are water-resistant on top of that.

√ Find out more about our available plank sizes: p. 38



#### I need a splashresistant floor.

If you're looking for a no-fuss floor for a room with reduced foot traffic, you're best off with our standard **splash-resistant laminate**.

∑ Find out more about the difference between splash and water resistant floors: p. 36



## I need this renovation to happen quickly.

Got a time-sensitive installation planned? Our Ocean 8 PA collection with **attached pad** will save you a fair amount of time since you won't need to install an extra underlay.

√ Find out more about our integrated underlay: p. 39



## I need a floor for my business.

You'll need a floor that's suited to more **intensive foot traffic**. Our 12 mm floors are great in a public setting, thanks to their higher abrasion class and commercial warranty.

√ Find out more about our commercial solutions: p. 40

35



# Looking for a 100% water-resistant floor?



A laminate floor is unable to absorb any liquid on its surface, making it thoroughly splash resistant. But what if you're looking for something more resilient for your kitchen, bathroom, laundry room, or entry hallway?

That's where our innovative hydro+ technology comes into play. This waterrepellent coating further protects your floor around the edges of each plank. As a result, you'll have a 100% water-resistant floor, able to withstand all kinds of liquids.



#### **Splash resistant**

If you're planning to install your floor in a room that doesn't come across a lot of liquids, this is your perfect choice.

 \( \subseteq \text{ Looking for a splash-resistant floor?} \) Check out our Connect (p. 46) and Chateau (p. 48) collections.



#### 100% water resistant

This is the ideal flooring solution for rooms where you're more likely to **encounter** liquids and spills. Our hydro+ technology will guarantee a 100% water-resistant floor.

 ✓ Looking for a water-resistant floor? Check out our Ocean+ collection (p. 44).



 ✓ Remember to use your hydro+ accessories when installing your floor for a fully water-resistant finish! You'll find them on p. 63.

COATING

Ocean 8 PA Jazz Light Grey

✓ Curious to see it in action? Watch the video!



# Planks of all shapes and sizes.



#### **Beloved** standard planks

Ocean 8 V4 8 mm thickness x 190 mm

1288

#### Ocean 8 PA

8 + 2 mm thickness attached underlay included

Ocean 12 V4

12 mm thickness

Connect 8

8 mm thickness

Connect 8 V4 8 mm thickness 241 × 2038



#### **Supersized** beauty

Ocean 8 XL 8 mm thickness

Ocean 12 XL 12 mm thickness

Connect 8 XL 8 mm thickness





#### Want an attached underlay?

That's right! Our Ocean 8 PA collection comes with an attached pad that serves as an integrated underlay. No need to worry about choosing and using a separate underlay, which'll make your installation so much easier. Plus, the sound-absorbing qualities of the attached pad help reduce noise, and it's also extra-comfy to walk on. Win-win!

 ∑ Discover our Ocean 8 PA collection: p. 44









#### What about bevelled edges?

We've got planks with **no bevels** available in our Connect 8 collection, while all our other laminate collections have planks with all four bevels. But what's the effect on your interior? Planks without bevels will make your room look bigger, thanks to their smooth, minimalistic look. But if you prefer a more natural look, you're better off choosing fully bevelled edges for a gorgeous plank effect.

**Connect 8 collection:** p. 46



# Need a floor for a commercial space?

Are you looking for a durable floor to install in a commercial space? Offices, restaurants, hotels, healthcare, shops... These beautiful wood looks will brighten up any room. Plus, our laminate floors are made to be tough, with high levels of abrasion and scratch resistance.

#### **Extra tough**

Our **Ocean 12 V4** and **Ocean 12 XL** collections are 12-mm thick and belong to a level 33 abrasion class. Their higher impact and wear resistance gives them a ten-year warranty for a commercial use, making them perfectly suitable for a business setting.

Find out more about Ocean 12 V4 and Ocean 12 XL here: p. 45



# Our sustainability certifications

Our laminate floors carry a number of sustainability certifications. Discover them below.

#### **BREEAM INTERNATIONAL**

Our laminate floors contribute by earning up to 17 BREEAM credits in five different categories.

#### **LEED**

Our laminate floors contribute by earning up to 14 LEED points in three different categories.

#### Indoor Air Quality A+

Our Chateau collection holds an A level for Indoor Air Quality, and our Connect and Ocean+ laminate ranges an A+ level, producing the lowest possible VOC (volatile organic compounds) amounts and ensuring that all indoor air quality standards are met in full).



repellent technology to the

market back in 2008.

#### **PEFC**

All our wood is sourced from sustainably managed forests (PEFC Certified) that meet the strictest environmental, social, and economic requirements.

#### **Environmental Product Declaration (EPD)**

We have an EPD available for our laminate products in accordance with ISO 14025 and EN 15804+A2.

#### Fiche de Déclaration Environnementale et Sanitaire (FDES)

We have an FDES available for our laminate products in accordance to NF EN ISO 14025 and NF EN 15804+A1.

#### Other certifications

CE, REACH, ISO 9001 (quality management), fire resistance class Cfl-s1, phthalate-free.



100% water resistant



100% waterrepellent coating



10 years commercial warranty



premium quality



natural wood design



scratch resistant



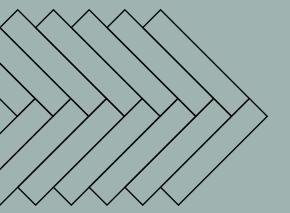
easy installation



easy maintenance



# Discover the collections.





#### MIX & MATCH

Keep in mind that a select amount of decors are available throughout the different collections if you wish to mix and match styles and finishes across different rooms!

#### / ocean+.

Need a floor for a room where you're more likely to encounter water? Enjoy a 100% water-resistant Ocean+ laminate floor throughout your home thanks to our pioneering hydro+ technology. This option is available for all 50 designs in standard plank size, but also for a selection of planks with integrated underlay, XL planks, or thicker 12-mm floors.



#### / connect.

The **splash-resistant** Connect floors are the perfect all-rounders to elevate your interior. **All 50 designs** are available in a standard plank size or an XL-plank size option for a select few. You can also choose between subtle minimalism in a floor with no bevels or a beautiful plank effect with fully bevelled edges.




#### / chateau.

The 15 natural wood designs and uniquely small and narrow planks of our Chateau collection are perfect for recreating the beloved parquet herringbone style that's lasted centuries. This sophisticated look will add depth to any room, giving a guaranteed wow effect.

# This is Ocean+.

All available collections and options for a 100% water-resistant floor.







Ocean 8 V4
Texas Light Natural

/ ocean 8 V4.

Plank attributes Decors

50

Thickness

8 mm

Size

1288 x 190 mm

**Bevels** 

4

Locking system

DuoLoc

/ ocean 8 PA.

**Decors** 

10

Thickness

8 + 2 mm

Size

1288 x 190 mm

**Bevels** 

4

Locking system

DuoLoc



pad attached

/ ocean 12 V4.

Decors

10

Thickness

12 mm

Size

1288 x 190 mm

**Bevels** 

4

Locking system

PentaLoc

/ ocean 8 XL.

Decors

10

Thickness

8 mm

Size

2038 x 241 mm

**Bevels** 

4

Locking system

PentaLoc

XL extra long

/ ocean 12 XL.

Decors

10

**Thickness** 

12 mm

Size

2038 x 241 mm

**Bevels** 

4


Locking system
PentaLoc


XL extra long



# This is Connect.

**All available collections** and options for a **splash-resistant floor**.





Plank attributes

#### / connect 8 XL.

Decors

/ connect 8 V4.

50

Thickness

8 mm

Size

1288 x 190 mm

**Bevels** 

4

Locking system

DuoLoc

/ connect 8.

Decors

Thickness

8 mm

Size

1288 x 190 mm

**Bevels** 

0

Locking system

DuoLoc

0

no bevels

Decors

10

Connect 8 V4 Gyant Sand Natural

Thickness

8 mm

Size

2038 x 241 mm

Bevels

4

Locking system

PentaLoc

**XL** extra long

# This is Chateau.

**15 available decors** for a unique herringbone look.







A planks, fully glued

Shipdeck

A planks, floating

A & B planks, fully glued

#### / chateau.

**Decors** 

15

**Thickness** 

8 mm

Size

504 x 84 mm

**Bevels** 

Locking system

ChateauLoc

A & B planks

Plank attributes



#### Like what you see? Floorfit it out!

# Whites.



#### 1. Retro Chic Blue Grey

Ocean 8 V4 62002490 Connect 8 V4 62002309 Skirting 63003217 63001955 T-profile CC\* blue

#### 2. Chestnut White

Ocean 8 V4 62002468 Connect 8 V4 62002295 Chateau A 62001162 Chateau B 62001194 Skirting 63001174 T-profile 63001461 CC yellow

#### 3. Charme White

Ocean 8 V4 62002467 Connect 8 V4 62002292 Skirting 63001170 63001458 T-profile CC blue



# Greys.





1. Crush Light Ocean 8 V4 62002470 Connect 8 62002426 Connect 8 V4 62002296 63001171 Skirting T-profile 63001459 CC red

#### 2. Bloom Silver Grey

Ocean 8 V4 62002463 Ocean 8 PA 62002519 Ocean 12 V4 62002498 Ocean 8 XL 62002449 Ocean 12 XL 62002508 Connect 8 V4 62002289 Skirting 63003068 63003128 T-profile CC yellow

#### 3. Jazz (XL) Light Grey

Ocean 8 V4 62002484 Ocean 8 PA 62002524 Ocean 12 V4 62002503 Ocean 8 XL 62002454 Ocean 12 XL 62002513 Connect 8 V4 62002303 Connect 8 XL 62002417 63001181 Skirting 63001468 T-profile CC purple

#### 4. Texas Grey

Ocean 8 V4 62002495 Connect 8 V4 62002321 Skirting 63003225 T-profile 63001415 CC yellow

#### 5. Gyant Light Grey

Ocean 8 V4 62002037 Connect 8 V4 62002325 Skirting 63003212 T-profile 63001420 orange CC

#### 6. Java Light Grey

Ocean 8 V4 62002039 Connect 8 V4 62002298 62001183 Chateau A 62001164 Chateau B Skirting 63001181 63001468 T-profile CC purple

#### 7. Epic Grey

Ocean 8 V4 62002474 Connect 8 V4 62002313 Skirting 63003084 T-profile 63003144 CC green

51

(\*) Colour character: discover the science behind the colour character of your floor on p. 12.

# Light naturals.





I. Gyant Light
Ocean 8 V4 62001318
Connect 8 V4 62002324
Chateau A 62002160
Chateau B 62002162
Skirting 63003211
T-profile 63001421
CC\* yellow

2. Canyon Light
Ocean 8 V4 62002465
Connect 8 V4 62002290
Skirting 63003218
T-profile 63001441
CC yellow

3. Ragnar Light Sand

Ocean 8 V4 62002488
Connect 8 62002429
Connect 8 V4 62002307
Connect 8 XL 62002419
Skirting 63003076
T-profile 63003136
CC yellow

5. Epic Light

Ocean 8 V4 62002475
Connect 8 V4 62002310

Skirting 63003082
T-profile 63003142
CC • orange

6. Select Light Sand

Ocean 8 V4 62002492
Connect 8 V4 62002314
Skirting 63003081
T-profile 63003141
CC 9 yellow

7. Gyant (XL) Light Sand
Ocean 8 V4 62002479
Ocean 8 PA 62002521
Ocean 12 V4 62002500
Ocean 8 XL 62002451
Ocean 12 XL 62002510
Connect 8 V4 62002252

Ocean 12 XL 62002510 Connect 8 V4 62002252 Connect 8 XL 62002257 Skirting 63003064 T-profile 63003124 CC • yellow

8. Texas Light Natural

Ocean 8 V4 62001327 Connect 8 V4 62002319 Chateau A 62002158 Chateau B 62002159 Connect 8 V4
Bloom Sand Natural





Skirting T-profile CC 63003224 **11. Bloom** 63001432 Ocean

9. Gyant Light Natural
Ocean 8 V4 62002478
Connect 8 V4 62002326
Skirting 63001132
T-profile 63001426

yellow

10. Bloom Light Natural
Ocean 8 V4 62002460
Connect 8 62002420
Connect 8 V4 62002224
Skirting 63001167
T-profile 63001455
CC • red

11. Bloom Sand Natural

Ocean 8 V4 62002462 Ocean 8 PA 62002518 Ocean 12 V4 62002497 Ocean 8 XI 62002448 62002507 Ocean 12 XL Connect 8 62002422 Connect 8 V4 62002286 Connect 8 XL 62002415 Chateau A 62002172 Chateau B 62002173 63002991 Skirtina T-profile 63002997 CC yellow

12. Bloom Natural

Ocean 8 V4 62002461
Connect 8 62002421
Connect 8 V4 62002285
Skirting 63003220
T-profile 63001428
CC • orange

13. Charme Light Natural

Ocean 8 V4 62002017
Connect 8 620020424
Connect 8 V4 62002293
Chateau A 62001190
Chateau B 62001166
Skirting 63003222
T-profile 63001449
CC 9yellow

14. Gyant (XL) Sand Natural

Ocean 8 V4 62002480 Ocean 8 PA 62002520 Ocean 12 V4 62002499 Ocean 8 XL 62002450 Ocean 12 XL 6200250 Connect 8 V4 62002253 Connect 8 XL 62002258

63003063

63003123

yellow

Skirting T-profile CC 15. Jazz (XL) Sand Natural

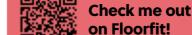
Ocean 8 V4 62002485
Ocean 8 PA 62002505
Ocean 12 V4 62002504
Ocean 8 XL 62002455
Ocean 12 XL 62002514
Connect 8 V4 62002304
Connect 8 XL 62002418
Skirting 63003056
T-profile 63003116

yellow

16. Select Sand Natural

CC

Ocean 8 V4 62002494
Ocean 8 PA 62002505
Ocean 8 XL 62002505
Ocean 12 XL 62002515
Connect 8 V4 62002315
Skirting 63003080
T-profile 63003140
CC • yellow



(\*) Colour character: discover the science behind the colour character of your floor on p. 12.

# Naturals.



1. Epic Natural

Ocean 8 V4 62002476 Connect 8 V4 62002311 Skirting T-profile

63003083 63003143 orange

#### 2. Canyon Natural

Ocean 8 V4 62002466 Connect 8 V4 62002291 Skirting 63003219 T-profile 63001445 CC orange

3. Bloom Warm Natural

Ocean 8 V4 62002464 62002423 Connect 8 Connect 8 V4 62002287 Skirting T-profile 63003067 63003127 yellow

#### 4. Select Natural

Ocean 8 V4 62002493 Connect 8 V4 62002317 Skirting 63003079 T-profile 63003139 yellow

5. Gyant (XL) Warm Natural Ocean 8 V4 62002482

62002522 Ocean 12 V4 62002501 Ocean 8 XL 62002452 Ocean 12 XL 62002511 Connect 8 V4 62002254 Connect 8 XL 62002259 Skirting 63003065 63003125 T-profile

#### 6. Gyant Natural

Ocean 8 V4 62001319 Connect 8 V4 62002327 Skirting 63003213 63001425 T-profile yellow

7. Crush Natural

Ocean 8 V4 62002471 Connect 8 62002458 Connect 8 V4 62002300 Skirting 63003215 T-profile 63001436

8. Texas Light Brown

Ocean 8 V4 62002041 Connect 8 V4 62002320 62001088 Chateau A 62001089 Chateau B Skirting 63001165 63001453 T-profile orange

#### 9. Java Natural

Ocean 8 V4 62001875 62002428 Connect 8 Connect 8 V4 62002301 62001405 Chateau A 62001407 Chateau B 63001175 Skirting 63001462 T-profile orange

#### 10. Majesty Natural


T-profile

Ocean 8 V4 62002486 Connect 8 V4 62002305 63001162 63001450

11. Ragnar Warm Natural Ocean 8 V4 62002489 Connect 8 V4 62002308 Skirting 63003077

63003137

green





Ocean 8 XL Select Light Brown



# Light browns.

1. Select Light Brown Ocean 8 V4 62002491 62002527 Ocean 8 PA Ocean 12 V4 62002506 Ocean 8 XL 62002457 Ocean 12 XL 62002516 Connect 8 V4 62002316 Skirting 63003078 63003138 T-profile

2. Crush Brown Natural Ocean 8 V4 62002469 Connect 8 62002427 Connect 8 V4 62002297 Skirting 63003216 T-profile 63001423 CC orange

orange

green

red

3. Bloom Light Brown Ocean 8 V4 62002459 Connect 8 V4 62002288

Connect 8 XL 62002416 Chateau A 62002170 Chateau B 62002171 63002992 Skirting T-profile 63002998 CC red

4. Gyant (XL) Brown Natural Ocean 8 V4 62002477 Connect 8 V4 62002255 Connect 8 XL 62002260 63003062 Skirting T-profile 63003122 orange

5. Epic Brown Ocean 8 V4 62002473 Connect 8 V4 62002312 63003085 Skirting T-profile 63003145 orange green

# Darks.



1. Merbau Brown Ocean 8 V4 62002487 Connect 8 V4 62002306 Chateau A 62001173 Chateau B 62001163 Skirting 63001166 T-profile 63001454 CC red

2. Teak Brown Ocean 8 V4 62001330 Connect 8 V4 62002318 Chateau A 62001193 Chateau B 62001169 Skirting 63001177 T-profile 63001464 3. Java Brown Ocean 8 V4 62002483 Connect 8 V4 62002302 62001189 Chateau A 62001165 Chateau B Skirting 63003221 T-profile 63001444 CC yellow

4. Texas Brown Ocean 8 V4 62001329 Connect 8 V4 62002322 Skirting 63003226 T-profile 63001414 CC orange

red

5. Gyant Dark Brown

Ocean 8 V4 62002036 Connect 8 V4 62002328 Chateau A 62002164 Chateau B 62002165 Skirting 63003214 T-profile 63001427 orange

6. Gyant (XL) Warm Brown Ocean 8 V4 62002481 Ocean 8 PA 62002523 Ocean 12 V4 62002502 Ocean 8 XL 62002453 Ocean 12 XL 62002512 Connect 8 V4 62002256 Connect 8 XL 62002261 Skirting 63003066 T-profile 63003126

red

CC red orange 8. Charme Black Ocean 8 V4 62002019 Connect 8

Ocean 8 V4 62002496

Connect 8 V4 62002323

62002166

62002167

63003227

63002879

57

7. Walnut Brown

Chateau A

Chateau B

Skirting

T-profile


Connect 8 V4 62002294 Chateau A 62001191 Chateau B 62001167 Skirting 63003223 T-profile 63001418 purple • red



Is it a match? You'll know with Floorfit!

(\*) Colour character: discover the science behind the colour character of your floor on p. 12.

# Don't forget the lovely details.







# Install.

Yay! You've just picked out your new floor. What's next? Now's the moment to determine which products you need in your installation and decoration journey. These will help your floor achieve that wow-factor and provide you with optimal living comfort. Not sure about what you need? We'll help you with every step of the way.

#### **Underlays**

Start by selecting a suitable underlay.

A high-quality underlay can prevent creaking and reduces the sound of your steps in the room and the floor below. It's an essential item to keep your floor in great shape and will significantly improve your living comfort once installed.

The best all-rounder and required for our herringbone laminate collection.







		Excellence Plus 10 m² – 2,5 mm	Excellence Impact+ 12 m² – 3 mm	Excellence Go 15 m² – 2 mm
<b>=</b>	Corrects irregularities and protects locking system	✓	<b>√</b>	✓
-,	Impact sound The sound that gets carried to the room below	-21 dB	-19 dB	-19 dB
	Reduces walking sound The sound of your footsteps in the room	••••	•••0	••00
_ O →	High impact resistance	••00	••••	•••
	Suitable for underfloor heating/cooling	••••	••00	•••0

You can find all reference numbers for our accessories on p. 78


Underlay Excellence Plus

All our underlays have been tested and approved for all BerryAlloc laminate collections – with the exception of our herringbone laminate collection, which should always be installed alongside Excellence Plus. They provide:

- A flat base to help correct small irregularities. This will support the necessary expansion behaviour while guaranteeing perfect performance.
- A combination of great **acoustic absorption** and **low thermal resistance**.
- An **integrated moisture barrier** to **protect** against rising damp.

#### DID YOU CHOOSE TO INSTALL OCEAN+ 8 PA?

Then you can **skip this step**, because your underlay is already integrated in the attached pad! Keep in mind that you'll still need to install a **moisture barrier** underneath your floor.



#### **Tapping block**

Use our tapping block to easily click planks using the DuoLoc system into place.





#### **Hydro+ kits for Ocean+**

To fully protect your Ocean+ floor around the edges of the room, you'll need **the right accessories for a 100% water-resistant installation**. Our hydro+ kits make sure your floor is able to expand and remain water resistant at the same time.

#### Fillertwine

Use the Fillertwine joint sealing strip as a base for sealant. Fill in all expansion gaps with Fillertwine to make sure your floor can still shrink and expand, without exposing it to water.

10 m / Ø 8mm

#### Hydro+ sealant

This specially developed sealant should be used on top of the Fillertwine in expansion points at perimeters, under doorways and around pipes. The hydro+ sealant protects the edges of your floor from coming into contact with humidity.

310 ml



# A QUICK AND EASY INSTALLATION

Our laminate floors are easy to install and require few special tools. There are **three different locking systems available**:

- **DuoLoc** for our standard planks
- **PentaLoc** for our XL planks
- **ChateauLoc** for our herringbone planks

You'll find detailed installation instructions available in the packaging and on our website. Make sure to read the instructions beforehand and closely follow each step during installation.



Check out our installation videos on YouTube!





TIP

Matching skirtings will make your floor seem larger whereas paintable skirtings will make your walls seem longer.

Match your floor



#### **Skirtings**

Time to think about that finishing touch. Our skirtings create a neat and tidy transition between wall and floor. Do you want matching **skirtings**, fully in line with your new floor? Or white, paintable skirtings to take you in any decoration direction? Your choice!

#### Matching skirting

Installation: glue or clips 2400 x 12 x 60/80 mm (LxWxH)

#### White skirting

Installation: glue or clips 2400 x 12 x 60/80 mm 2400 x 14 x 100/110 mm 2400 x 26 x 110 mm (LxWxH)

#### Matching quarter round

Installation: glue 2400 x 14 x 14 mm (LxWxH)

#### White quarter round

Installation: glue 2400 x 14 x 14 mm (LxWxH)

#### WHAT ABOUT INSTALLATION?

There are **two ways to attach** your **skirting board** to the wall.



Glue it Use our BerryAlloc glue.

Fix it Use clips\* and plugs.

(\*) Only for 60 and 80 mm

#### **Profiles**

Remember to think about using the right profiles so your floor can smoothly transition from one room to another, all while respecting the necessary expansion behaviour. There are different profiles for different requirements, all available in matching colours to your floor or in a modern aluminium. Discover which ones work for you.




#### Matching T-Profile

To connect two floors of the same height. 2400 x 40 x 8 mm (LxWxH)



Matching reducer profile

To connect two floors with different heights. 2400 x 45 x 12 mm (LxWxH)



#### Matching end profile

To finish your floor along a wall or a window. 2400 x 28 x 8 mm (LxWxH)



# Maintain.

Make those moments of joy on your new floor last longer by regularly using our specially developed **BerryAlloc laminate cleaner**. It's suitable for first-time maintenance as well as regular use and will provide extra protection for your floor. Plus, it's **biodegradable** and has a pleasant fragrance. All it requires is one capful to a bucket of water.



BerryAlloc laminate cleaner

1 litre






There are a lot of things to think about when choosing and planning to install a new floor. And maybe you've still got some guestions left unanswered. We've listed the most frequently asked ones here.

# **Questions?** We've got answers.

#### Choosing your floor.



#### What is a laminate floor made of?

- A laminate floor consists of:
- 1. An **overlay** that determines the strength and resistance of your floor
- 2. A decor paper for the design
- 3. A high-density fibreboard (HDF) core
- 4. A counterbalance to stabilise and protect the HDF core
- 5. The **hydro+** water-repellent coatina\*
- (\*) Only available for our Ocean+ collections

#### WHY WOULD I CHOOSE A LAMINATE FLOOR?

With so many different flooring choices available, it can be a struggle to figure out which floor suits your lifestyle best. Why laminate then? This type of floor brings you many advantages. It's an affordable and easy-maintenance alternative for other hardwood flooring options - with equally beautiful wood looks and the added bonus of being extremely scratch resistant. And these good looks won't fade, since laminate floors are completely UV resistant. It's also 100% water resistant, giving you the opportunity to recreate a wonderfully natural theme throughout your entire home. Plus, DIYers will be happy to hear that the **installation** is **simple** and straightforward. A stress-free solution for a happy home!

#### Where can I buy a BerryAlloc floor?

You'll find an overview of certified BerryAlloc dealers in your local area on our website.



Find your BerryAlloc dealer!

#### In which rooms can I install a laminate floor?

We've got floors for all kinds of rooms! The wear class, which you'll find on the packaging and in the technical guide, indicates the durability of your floor and the areas for which it's **best suited**. This classification always combines residential and commercial use together (ex: 23/32). All our laminate floors for residential use are class 23, which means they are suitable for all areas inside your home: bedrooms, home offices, bathrooms, living rooms, dining rooms, (entry) hallways, and kitchens... you name it!

As for commercial use, our laminate floors fall into two classes. Our Ocean 12 V4 and Ocean 12 XL are categorised as class 33 and are suitable for heavy commercial use, for areas such as large offices, shopping malls, and classrooms. All our other collections are class 32 and are suitable for **general** commercial use. They can be installed in areas such as waiting areas, hotel lobbies and rooms, stores, conference rooms, and offices.



Need a water-resistant floor for a specific room? Our Ocean+ collection is 100% water-resistant with the right hydro+ accessories.

#### Planning your installation.



Calculate at least 10% extra surface area when ordering your new floor to account for waste and cutting loss during installation.



I install my floor when renovating or building?

The installation of your floor should be one of the very last steps during your renovation or building project. Doing so will help avoid unnecessary damage to your floor while carrying out other tasks.

#### Can I install my new laminate floor on top of my old existing one?

This depends on the floor that's already present. It cannot be installed on top of a carpeted floor, as this is too soft and can cause damage to the locking system. It can be installed on top of a tiled floor, a hard vinyl floor, or a wooden floor, but **only** if this floor is completely level and flat. However, using an underlay will help level out minimal height differences and can help reduce noise.

Not sure what to do? It's always better to remove your old floor and create a new, flat base. The quality of your subfloor plays a very important role in the overall installation result.





#### **Can I install laminate** on top of underfloor heating/cooling?

Yes, you can! Both waterborne and electrical systems are compatible with a laminate floor. You'll find a **detailed** installation manual for underfloor heating/cooling on the support page of our website.



Scan the QR code to read the manual.

Should I install my floor and skirting boards before or after painting my walls?

We advise you to paint your walls before installing your floor and skirtings. But if this isn't feasible, make sure to cover your floor with a protective surface. You wouldn't want accidental paint spills on your brand new floor!

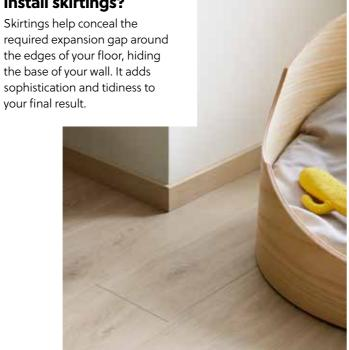


There are a few things to consider when deciding on the direction of your planks.

- 1. Your floor usually looks best when it follows the direction of natural lighting. Place your planks so that they are vertical to the largest window or light source in your room.
- 2. If you're installing the same floor across multiple rooms, consider what direction looks best for both rooms to create a smooth transition.
- 3. If you're installing in a long, narrow room, lay your planks horizontally to make it seem wider. Got a smaller room? It'll seem longer with vertically laid planks.

#### Why should I install skirtings?

required expansion gap around the edges of your floor, hiding the base of your wall. It adds sophistication and tidiness to your final result.



#### **Installing your floor.**

#### WHAT STEPS SHOULD I FOLLOW WHEN INSTALLING MY NEW FLOOR?

Once you've acquired your new BerryAlloc floor, the following steps will help you achieve a successful installation:

#### Prior to installation

- Carefully read the installation instructions prior to installation
- Let your floor acclimatise to the room for at least 48 hours before starting installation
- Check if your subfloor is dry, level, and clean
- Place the right underlay (for a floating installation and only for collections without attached pad)

#### **During installation**

- Your floor should be installed at a room temperature of 18-25°C and a relative humidity of 40-60%
- Install your floor according to the installation instructions
- Use our hydro+ kit for a 100% water-resistant installation when placing an Ocean+ laminate floor
- Install the profiles

#### After installation

- Install the skirtings
- Use our Laminate Cleaner to lean your new floor to remove all traces of dust and debris from the installation

#### Why does my floor first need to acclimatise to the room before installation?

will expand or shrink depending on

As mentioned, a laminate floor

room climate conditions. Temperature and humidity can differ between the storage place and installation area. If the planks are installed immediately upon arrival, they still need to adapt to the room. The expansion or shrinking that follows can cause an uneven floor that can damage the locking **system**. Avoid these issues by giving the planks a suitable amount of time (at least 48 hours) to acclimatise to the room. They will have performed the necessary expansion behaviour by then, with a successful installation as a result.





# WHY DO I NEED TO USE AN UNDERLAY?

An underlay is a vital part of your installation and can greatly improve the success of your installation.

A suitable laminate underlay provides the following elements:

- A steady base by levelling out minor irregularities in the subfloor. This protects the locking system and helps prevent creaking
- Reduces walking sound and sound transmission to a lower-level room
- Extra protection against daily wear and tear (walking, falling objects, furniture...)
- Includes a moisture barrier to protect your floor from seasonal humidity changes in your subfloor

Always make sure to use an underlay that is **suitable for laminate flooring**. We strongly advise you to use a BerryAlloc underlay, as these are manufactured to best support our floors.

Keep in mind that you do not need to use an underlay when installing our Ocean 8 PA floors, as this collection already includes an integrated underlay.

✓ Go to p. 60 to see all our available laminate underlays.

#### Why should I install laminate as a floating floor?

Laminate consists of at least 80% organic wood materials. This means it expands and shrinks depending on room climate conditions.

A 'floating' installation is not attached to the subfloor (not glued) and allows the floor to move according to the necessary expansion behaviour. To allow this behaviour, you'll need to leave an expansion gap of at least 8 – 10 mm between your floor and all fixed constructions during installation. This is also the reason why you cannot install a laminate floor underneath fixed constructions, such as kitchen cabinets or built-in closets.





When installing your floor, use flooring spacers to make sure you're maintaining the correct distance for an expansion gap.

#### How do I install a laminate floor?

The installation method depends on the locking system and the laying pattern (e.g. herringbone). You'll find a **step-by-step manual available for all laminate locking systems** on the support page of our website. Our installation videos are also available on our YouTube channel.

Watch the installation video





Remember to carefully read or watch all steps before starting your installation.



# HOW SHOULD I INSTALL MY CHATEAU FLOOR: FLOATING OR GLUED?

Chateau can be installed as a floating floor, or can be fully glued to the subfloor, depending on the floor pattern. However, we strongly recommend applying a fast-drying wood glue to both short sides of the planks for optimal floor stability. Make sure to thoroughly read the installation manual before installing your floor, which you can download on our website.

#### Maintaining your floor.

#### How do I maintain my new BerryAlloc floor?

Keep your floor looking brand new with these simple tips and tricks:

- Place a doormat at the entrance of your home to avoid bringing in dirt or moisture
- Add **felt pads** to your chair and table legs
- Use a **clear plastic mat** for under your office chair
- **Clean** any spilled liquids as soon as possible

You'll find our Care & Maintenance manual on our website, and more information on our BerryAlloc Laminate Cleaner on p. 66.



Download our Care & Maintenance manual here.





### **Collection overview.**

#### Harmony lab

6	splash	n resistan	it	🖒 100% water resistant							
504 mm	1288	mm	2038 mm		1288 mm			3 mm			
84 mm	190	mm	241 mm		190 mm	241 mm					
8 mm	8 n	nm	8 mm	8 mm	10 (8+2) mm	12 mm	8 mm	12 mm			
4	0	4	4	4	4	4	4	4			
/ chateau.	/ connect 8.	/ connect 8 V4.	/ connect 8 XL.	/ ocean 8 V4.	/ ocean 8 PA.	/ ocean 12 V4.	/ ocean 8 XL.	/ ocean 12 XL.			
	62002420	62002284		62002460		•					

Plank length Plank width Plank thickness

				/ chateau.	/ connect 8.	/ connect 8 V4.	/ connect 8 XL.	/ ocean 8 V4.	/ ocean 8 PA.	/ ocean 12 V4.	/ ocean 8 XL.	/ ocean 12 XL.
Business and State of the State	Bloom Light Natural	B6405			62002420	62002284		62002460				
The state of the state of	Bloom Natural	B6407			62002421	62002285		62002461				
and the second	Bloom Sand Natural	B6421	natural oak – a lot of knots –	62002172 (A) 62002173 (B)	62002422	62002286	62002415	62002462	62002518	62002497	62002448	62002507
BELL THE RESERVE OF THE PARTY O	Bloom Warm Natural	B6424	matt – rich texture		62002423	62002287		62002464				
A STATE OF THE PARTY OF THE PAR	Bloom Light Brown	B6406		62002170 (A) 62002171 (B)		62002288	62002416	62002459				
The second second second	Bloom Silver Grey	B6426				62002289		62002463	62002519	62002498	62002449	62002508
500 TIT	Canyon Light	B4503	expressive oak – a lot of knots –			62002290		62002465				
A 12 1 1 2 2 5	Canyon Natural	B4507	a İot of cracks – ultra matt – sophisticated texture			62002291		62002466				
	Charme White	B7501				62002292		62002467				
	Charme Light Natural	B7505	natural oak – matt – rich texture	62001190 (A) 62001166 (B)	62002424	62002293		62002017				
	Charme Black	B7516		62001191 (A) 62001167 (B)	62002425	62002294		62002019				
	Chestnut White	B6201	matt – subtle texture	62001162 (A) 62001194 (B)		62002295		62002468				
	Crush Light	B4203	annual and a late of land		62002426	62002296		62002470				
EVALUATION TO SERVER	Crush Natural	B4207	expressive oak – a lot of knots – occasional cracks – matt – rich texture		62002458	62002300		62002471				
	Crush Brown Natural	B4212	nen tentare		62002427	62002297		62002469				
	Elm Light	B7703	matt – subtle texture			62002299		62002472				
	Epic Light	B8403				62002310		62002475				
THE RESERVE TO SERVE THE PARTY OF THE PARTY	Epic Natural	B8407	expressive oak – a lot of knots – a lot of cracks – ultra matt –			62002311		62002476				
	Epic Grey	B8408	sophisticated texture			62002313		62002474				
The second sections	Epic Brown	B8411				62002312		62002473				
The state of the s	<b>Gyant</b> Light	B4103		62002160 (A) 62002162 (B)		62002324		62001318				
	<b>Gyant</b> Light Grey	B4104				62002325		62002037				
	<b>Gyant</b> Light Natural	B4105				62002326		62002478				
The same of the sa	Gyant Natural	B4107				62002327		62001319				
Anima sala sala	Gyant Dark Brown	B4113	expressive oak – a lot of knots – ultra matt – sophisticated	62002164 (A) 62002165 (B)		62002328		62002036				
The same of the sa	Gyant (XL) Light Sand	B1123/B4123	texture			62002252	62002257	62002479	62002521	62002500	62002451	62002510
THE RESERVE TO SHARE	Gyant (XL) Sand Natural	B1121/B4121				62002253	62002258	62002480	62002520	62002499	62002450	62002509
THE R. P. LEWIS CO., LANSING	Gyant (XL) Warm Natural	B1124/B4124				62002254	62002259	62002482	62002522	62002501	62002452	62002511
THE RESERVE OF THE PARTY OF THE	Gyant (XL) Brown Natural	B1112/B4112				62002255	62002260	62002477				
	Gyant (XL) Warm Brown	B1125/B4125				62002256	62002261	62002481	62002523	62002502	62002453	62002512

Continued on the next page.



#### **Collection overview.**

#### Harmony lab

9	splash splash	resistan	it	100% water res			ter resistant			
504 mm	1288	mm	2038 mm		1288 mm		2038	mm	Plank ler	
84 mm	190	mm	241 mm		190 mm		241	mm	Plank wi	
8 mm	8 n	nm	8 mm	8 mm	10 (8+2) mm	12 mm	8 mm	12 mm	Plank thi	
4	0	4	4	4	4	4	4	4	Bevels	
/ chateau.	/ connect	/ connect	/ connect	/ ocean	/ ocean	/ ocean	/ ocean	/ ocean		

Plank length
Plank width
Plank thickness

					0.	O V-4.	O AL.	O V-4.	o PA.	12 V4.	O AL.	IZ AL.
The state of the s	Java Light Grey	B7304		62001183 (A) 62001164 (B)		62002298		62002039				
	Java Natural	B7307	natural oak – matt – subtle/rich texture	62001405 (A) 62001407 (B)	62002428	62002301		62001875				
	Java Brown	B7311		62001189 (A) 62001165 (B)		62002302		62002483				
	Jazz (XL) Light Grey	B1004/B4604	natural oak – matt – rich texture			62002303	62002417	62002484	62002524	62002503	62002454	62002513
SEASON STREET	Jazz (XL) Sand Natural	B1020/B4620	natural oak – matt – nch texture			62002304	62002418	62002485	62002525	62002504	62002455	62002514
	Majesty Natural*	B2207	3 strip – matt – subtle texture			62002305		62002486				
THE RESERVE OF THE PARTY OF THE	Merbau Brown	B6311	gloss – subtle texture	62001173 (A) 62001163 (B)		62002306		62002487				
	Ragnar Light Sand	B8523	natural pine – matt –		62002429	62002307	62002419	62002488				
The same of the	Ragnar Warm Natural	B8524	subtle texture			62002308		62002489				
<b>國</b> 之之器。《《《 <b>·</b> 》	Retro Chic Blue Grey*	B4409	stone – matt – subtle texture			62002309		62002490				
	Select Light Sand	B8323				62002314		62002492				
	Select Sand Natural	B8321	natural soft oak – ultra matt –			62002315		62002494	62002526	62002505	62002456	62002515
	Select Natural	B8307	sophisticated texture			62002317		62002493				
	Select Light Brown	B8306				62002316		62002491	62002527	62002506	62002457	62002516
A	Teak Brown	B7811	gloss – subtle texture	62001193 (A) 62001169 (B)		62002318		62001330				
CONTRACTOR OF THE	Texas Light Natural	B7605		62002158 (A) 62002159 (B)		62002319		62001327				
The same of the sa	Texas Light Brown	B7606	expressive oak – matt –	62001088 (A) 62001089 (B)		62002320		62002041				
NAME OF THE PARTY	Texas Grey	B7608	rich texture			62002321		62002495				
A STATE OF THE STA	Texas Brown	B7611				62002322		62001329				
	Walnut Brown	B8111	gloss – subtle texture	62002166 (A) 62002167 (B)		62002323		62002496				
	(*) h -											

(\*) no bevels



#### Accessories overview.

#### Install.

	Underlays		Hydr	o+ kit	Extra		
Excellence Plus	Excellence Impact+	Excellence Go	Fillertwine	Sealant	Moisture barrier	Tapping block	
SEPLUS10	63000905	63002672	63002899	HPSILICONE	WD158235	63001777	

Finish.	Matching										
	Skir	ting	Quarter Round	T-Pr	ofile		ucer file	End Profile			
Length	2400 mm	2400 mm	2400 mm	1000 mm	2400 mm	1000 mm	2400 mm	2400 mm			
Width	12 mm	12 mm	14 mm	40 mm	40 mm	45 mm	45 mm	28 mm			
Height	60 mm	80 mm	14 mm	8 mm	8 mm	12 mm	12 mm	8 mm			
<b>Bloom</b> Light Natural	63001167	63000009	63000011	63001931	63001455	63001852	63001537	63001619			
Bloom Natural	63003220	63003242	63003262	63001898	63001428	63001819	63001510	63001592			
<b>Bloom</b> Sand Natural	63002991	63002993	63002995	63002999	63002997	63003003	63003001	63003005			
<b>Bloom</b> Warm Natural	63003067	63003097	63003276	63003372	63003127	63003397	63003187	63003157			
<b>Bloom</b> Light Brown	63002992	63002994	63002996	63003000	63002998	63003004	63003002	63003006			
<b>Bloom</b> Silver Grey	63003068	63003098	63003277	63003373	63003128	63003398	63003188	63003158			
Canyon Light	63003218	63003240	63003260	63001916	63001441	63001837	63001523	63001605			
Canyon Natural	63003219	63003241	63003261	63001921	63001445	63001842	63001527	63001609			
Charme White	63001170	63000234	63000100	63001934	63001458	63001855	63001540	63001622			
Charme Light Natural	63003222	63003244	63003264	63001925	63001449	63001846	63001531	63001613			
Charme Black	63003223	63003245	63003265	63001881	63001418	63001802	63001500	63001582			
Chestnut White	63001174	63000241	63000107	63001938	63001461	63001859	63001543	63001625			
Crush Light	63001171	63000220	63000086	63001935	63001459	63001856	63001541	63001623			
Crush Natural	63003215	63003237	63003257	63001910	63001436	63001831	63001518	63001600			
Crush Brown Natural	63003216	63003238	63003258	63001889	63001423	63001810	63001505	63001587			
<b>Elm</b> Light	63001186	9330-3893	9340-3893	63001950	63001471	63001871	63001553	63001635			
<b>Epic</b> Light	63003082	63003112	63003291	63003387	63003142	63003412	63003202	63003172			
<b>Epic</b> Natural	63003083	63003113	63003292	63003388	63003143	63003413	63003203	63003173			
<b>Epic</b> Grey	63003084	63003114	63003293	63003389	63003144	63003414	63003204	63003174			
<b>Epic</b> Brown	63003085	63003115	63003294	63003390	63003145	63003415	63003205	63003175			
<b>Gyant</b> Light	63003211	63003233	63003253	63001885	63001421	63001806	63001503	63001585			
<b>Gyant</b> Light Grey	63003212	63003234	63003254	63001883	63001420	63001804	63001502	63001584			
<b>Gyant</b> Light Natural	63001132	63001207	63001355	63001893	63001426	63001814	63001508	63001590			
Gyant Natural	63003213	63003235	63003255	63001891	63001425	63001812	63001507	63001589			
<b>Gyant</b> Dark Brown	63003214	63003236	63003256	63001895	63001427	63001816	63001509	63001591			
Gyant (XL) Light Sand	63003064	63003094	63003273	63003369	63003124	63003394	63003184	63003154			
Gyant (XL) Sand Natural	63003063	63003093	63003272	63003368	63003123	63003393	63003183	63003153			

		Matching								
	Skir	ting	Quarter Round	T-Pr	ofile		ucer file	End Profile		
Length	2400 mm	2400 mm	2400 mm	1000 mm	2400 mm	1000 mm	2400 mm	2400 mm		
Width	12 mm	12 mm	14 mm	40 mm	40 mm	45 mm	45 mm	28 mm		
Height	60 mm	80 mm	14 mm	8 mm	8 mm	12 mm	12 mm	8 mm		
Gyant (XL) Warm Natural	63003065	63003095	63003274	63003370	63003125	63003395	63003185	63003155		
Gyant (XL) Brown Natural	63003062	63003092	63003271	63003367	63003122	63003392	63003182	63003152		
Gyant (XL) Warm Brown	63003066	63003096	63003275	63003371	63003126	63003396	63003186	63003156		
Java Light Grey	63001181	9330-3856	9340-3856	63001945	63001468	63001866	63001550	63001632		
Java Natural	63001175	9330-3488	9340-3488	63001939	63001462	63001860	63001544	63001626		
Java Brown	63003221	63003243	63003263	63001919	63001444	63001840	63001526	63001608		
Jazz (XL) Light Grey	63001172	63000237	63000103	63001936	63001491	63001857	63001573	63001655		
Jazz (XL) Sand Natural	63003056	63003086	63003270	63003366	63003116	63003391	63003176	63003146		
Majesty Natural	63001162	9330-2915	9340-2915	63001926	63001450	63001847	63001532	63001614		
Merbau Brown	63001166	9330-2503	9340-2503	63001930	63001454	63001851	63001536	63001618		
Ragnar Light Sand	63003076	63003106	63003285	63003381	63003136	63003406	63003196	63003166		
Ragnar Warm Natural	63003077	63003107	63003286	63003382	63003137	63003407	63003197	63003167		
Retro Chic Blue Grey	63003217	63003239	63003259	63001956	63001955	63001962	63001961	63001967		
Select Light Sand	63003081	63003111	63003290	63003386	63003141	63003411	63003201	63003171		
Select Sand Natural	63003080	63003110	63003289	63003385	63003140	63003410	63003200	63003170		
Select Natural	63003079	63003109	63003288	63003384	63003139	63003409	63003199	63003169		
Select Light Brown	63003078	63003108	63003287	63003383	63003138	63003408	63003198	63003168		
Teak Brown	63001177	9330-3636	9340-3636	63001941	63001464	63001862	63001546	63001628		
Texas Light Natural	63003224	63003246	63003266	63001905	63001432	63001826	63001514	63001596		
Texas Light Brown	63001165	9330-3013	9340-3013	63001929	63001453	63001850	63001535	63001617		
Texas Grey	63003225	63003247	63003267	63001876	63001415	63001797	63001497	63001579		
Texas Brown	63003226	63003248	63003268	63001875	63001414	63001796	63001496	63001578		
Walnut Brown	63003227	63003249	63003269	63002881	63002879	63002885	63002883	63002887		

		A	Muminiun	n				
		Skirtings			Quarter round	T-profile	Reducer profile	End profile
2400 mm	2400 mm	2400 mm	2400 mm	2400 mm	2400 mm	2000 mm	2000 mm	2000 mm
12 mm	12 mm	14 mm	14 mm	26 mm	14 mm	31 mm	39 mm	21 mm
60 mm	80 mm	100 mm	110 mm	110 mm	14 mm	9 mm	9 mm	10 mm
63001756	63001776	9372-3045	9370-3045	63001781	63001736	63001104	63001108	63001112

Length Width Height

Maintain.


LC1000



## **Technical overview.**

		& splash	resistant			<b>(</b> ) 10	stant		
Plank length	504 mm	1288	mm	2038 mm		1288 mm		2038	mm
Plank width	84 mm	190	mm	241 mm		190 mm		241	mm
Plank thickness	8 mm	8 n	nm	8 mm	8 mm	10 (8+2) mm	12 mm	8 mm	12 mm
Bevels	4	0	4	4	4	4	4	4	4
Usage class EN10874	23/32	23/32	23/32	23/32	23/32	23/32	23/33	23/32	23/33
Collection	/ chateau.	/ connect 8.	/ connect 8 V4.	/ connect 8 XL.	/ ocean 8 V4.	/ ocean 8 PA.	/ ocean 12 V4.	/ ocean 8 XL.	/ ocean 12 XL.
Residential Warranty	Lifetime								
Commercial Warranty	5 Y	5 Y	5 Y	5 Y	5 Y	5 Y	10 Y	5 Y	10 Y
Loc system	ChateauLoc	DuoLoc	DuoLoc	PentaLoc	DuoLoc	DuoLoc	PentaLoc	PentaLoc	PentaLoc
Hydro+ technology					•	•	•	•	•
Floor heating compatibility	•	•	•	•	•	•	•	•	•
Abrasion resistance EN13329	AC4	AC4	AC4	AC4	AC4	AC4	AC5	AC4	AC5
Impact resistance small ball EN 13329	≥ 35 mm	≥ 70 mm	≥ 35 mm	≥ 70 mm					
Impact resistance big ball EN 13329	≥750 mm	≥750 mm	≥ 750 mm	≥750 mm	≥ 750 mm	≥750 mm	≥1000 mm	≥750 mm	≥ 1000 mm
Thickness swelling ISO24336	12% (requirement ≤18%)	12% (requirement ≤15%)	12% (requirement ≤18%)	12% (requirement ≤ 15%)					
Fire resistance EN13501-1	Cfl-S1								
Formaldehyde EN717-1	E1								
Slipperiness EN13893	DS								
Density EN323	900 kg/m³								
Resistance to staining EN438	5 (groups 1+2), 4 (group 3)								
Effect of a furniture leg EN16581	No damage (foot type 0)								
Effect of a castor chair EN425	No damage with type W wheels								
Thermal resistance in combination with Excellence Plus	0,08 m <sup>2</sup> K/W	0,10 m <sup>2</sup> K/W*	0,12 m <sup>2</sup> K/W	0,08 m <sup>2</sup> K/W	0,12 m <sup>2</sup> K/W				
CE mark	•	•	•	•	•	•	•	•	•
UKCA mark	•	•	•	•	•	•	•	•	•
PEFC	•	•	•	•	•	•	•	•	•
French VOC emission regulation	А	A+							
Planks/pack	24	9	9	6	9	7	6	6	4
m²/pack	1,02	2,20	2,20	2,95	2,20	1,71	1,47	2,95	1,96
Weight/pack kg	7	15,7	15,7	21,1	15,7	12,8	16,0	21,1	21,1
Packs/pallet	48	56	56	54	56	56	56	54	54
m²/pallet	49	123,3	123,3	159,1	123,3	95,93	82,2	159,1	106,1
Weight/pallet kg	365	891	891	1159	891	729	908	1159	1159

(\*) With the attached underlay.






# Found your dream floor?

## Write it down here

DECOR NAME(S)		
COLLECTION(S)		
□ / ocean+.	□ / connect.	□ / chateau.
REFERENCE NUMBER(S)	You'll find	the reference number on p. 74-77
THESE ARE MY ROOM MEAS	UREMENTS	length x width (metres)
x	=	m²
x	-	m²
SQUARE METRES OF FLOORI	NG REQUIRED	See tip p. 69
I'LL NEED THESE ACCESSORI	ES FOR A SUCCESSFUL INSTA	ALLATION
□ underlay	$\Box$ tapping block	☐ hydro+ kit
☐ profiles	☐ skirtings	☐ laminate cleaner





Find a nearby
BerryAlloc
dealer.





#### Floors for moments of joy.



#### BerryAlloc NV

Industrielaan 100 8930 Menen, Belgium T +32 56 67 66 11 info@berryalloc.com

berryalloc.com

made in Belgium